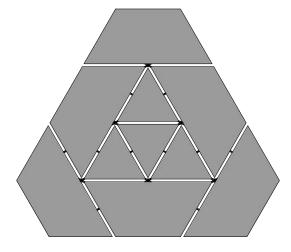
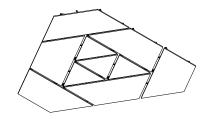
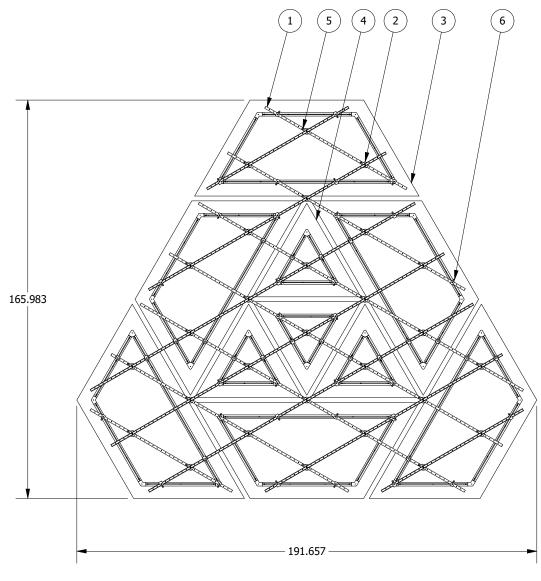
PARTS LIST				
ITEM	QTY	STOCK NUMBER	DESCRIPTION	
1	3 ctn	5451	Grouping Frame Kit	
2	7 ctn	5453D060	Spacer Frame Alignment 60°	
3	6 pcs	7101Z01	SoundScapes Shapes Trapezoid – 60 degrees	
4	4 pcs	7101T01	SoundScapes Shapes Triangle – 60 degrees	
5	14 ctn	5450	Deck Hanging Kit	
6	13 ctn	5454	Panel Hook Kit	
7	5 ctn	5452	Frame Splice Kit (Not Shown)	



SHADED VIEW SCALE 1 / 70



ISO VIEW SCALE 1 / 100



REAR VIEW SCALE 1 / 40



SoundScapes Shapes - SSSH-60-07

These drawings show typical conditions which the Armstrong products depicted are installed. They are not a substitute for an architect's or engineer's plan and do not reflect the unique requirements of local building codes, laws, statutes, ordinances, rules and regulations (Legal Requirements) that may be applicable for a particular installation. Armstrong does not warrant, and assumes no liability for the accuracy or completeness of the drawings for a particular installation or their fitness for a particular purpose. The user is advised to consult with a duly licensed architect or engineer in the particular locale of the installation to assure compliance with all legal requirements. Armstrong is not licensed to provide professional architecture or engineering design services.

07	DRAWN BY: APF	DATE: 1/30/2020	PD
lo not reflect the unique requirements of local build		s, ordinances, rules and	