

Spec Guide

ZipWave[™] | Wall Cove | 707

Wall cove lighting system for wall wash and grazing applications.



ZipWave: indirect cove light.

Benefits & Features

Perfect Light Distrubution

Optimized distribution, no tuning necessary. Designed for Armstrong® AXIOM® Indirect Light Coves and site-built coves.

Superior Light Quality with High Efficiency

Output up to 1666 lm/ft (5465 lm/m) (HO), 132 lm/W (SO). 80 or 90 CRI & tunable white (2200K-6500K) available.

Easy Installation, Minimal Electrical Circuits

Simply drops into cove with no tools required. Plug & play intergral power and control circuits provided. Up to 533° can be powered with one 277v feed.

Better Beam Performance

EdgeSoft[™] lens for soft distribution down wall surface without reflected diode image.



Quick Connect Cables.



Fixture installed in AXIOM Classic-Edge cove

Build Your Specification

707-Z9				>>
System & Rail Type	System Length	Rail Length	Mounting	Power Type*
707-Z9 ZipWave	Specify overall system length in ft/in or M/mm.	24 24" (610mm) 36 36" (914mm) 48 48" (1219mm) 60 60" (1524mm) 72 72" (1829mm) ZZ Other rail length or layout (please specify)	EW Engineered Wall Cove AW Armstrong® Wall Cove ZZ Other (please specify)	AE eldoLED 0-10v, 1.0% Dimming AT eldoLED 0-10v, 0.1% Dimming AD eldoLED DALI, 0.1% Dimming AX eldoLED DMX, 100-0% Dimming AH Lutron Hi-lume 1% EcoSystem (LDE1) AH2 Lutron Hi-lume 1% 2-wire (LTE) AH3 Lutron Hi-lume 1% EcoSystem/3-wire (L3D) ZZ Other (please specify)

*See **Driver Guide** for driver features & limitations.

0	Z		>>
Emergency Power 0 No Emergency Power ZZ Emergency Power (specify requirements)	LED Type Z Zipper Board™	Lumen Output LO Low Output SO Standard Output HO High Output ZZ Other (please specify) See IES Files page for details. *See Driver Guide for driver features & limitations.	Color Temperature 80+ CRI 27
(Emergency Power Mo Emergency Power Emergency Power Emergency Power	Emergency Power LED Type 0 No Emergency Power Z Zipper Board™ ZZ Emergency Power	Emergency Power D No Emergency Power Z Zipper Board™ LO Low Output SO Standard Output HO High Output ZZ Other (please specify) See IES Files page for details. *See Driver Guide for driver

•• C1	0	AL	0
Optics	Sensors	Finish	Options
C1 Clear with EdgeSoft™	None Sensor (specify requirements)	AL Clear Anodized	0 None



Jumper Cables Sold Separately:

Vode offers a 2' (Part Number: PWH-707-Z9-24-MF-WJ) or 6' (Part Number: PWH-707-Z9-72-MF-WJ) jumper for corner installations. Please indicate on your order the type and quantity required.

5 Year Limited Warranty. See full Vode warranty here.

Listed to UL standards for damp location by a Nationally Recognized Testing Laboratory (NRTL) recognized by OSHA.

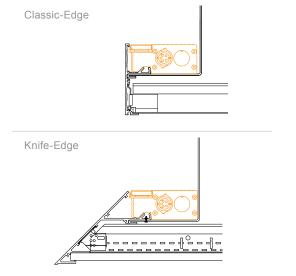


Applications

Vode supplies ZipWave cove product only. Armstrong cove products supplied by Armstrong.

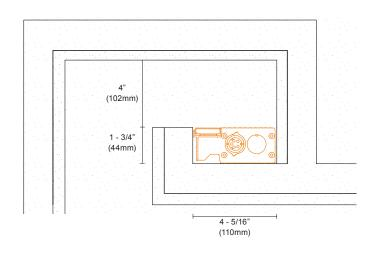
Armstrong® AXIOM® Indirect Light Cove, Ceiling-to-Wall

ZipWave perfectly integrates into Armstrong AXIOM Indirect Light Coves and Field Coves to provide seamless light quality in office, hospitality, civic and retail applications.

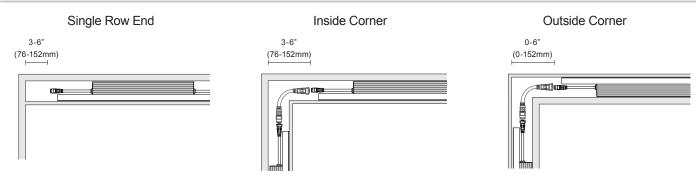


Engineered or Site-built Ceiling Cove

ZipWave can easily be placed into a wide variety of engineered commercial lighting coves and site-built coves. Up to 533 feet (162m) of Low Output fixtures can be powered by a single 277v power feed.



Corner Layout



Jumper Cables Sold Separately:

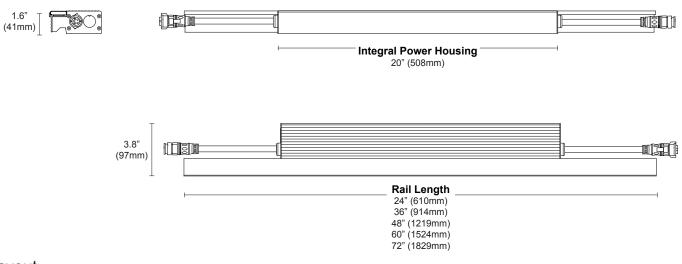
Vode offers a 2' (Part Number: PWH-707-Z9-24-MF-WJ) or 6' (Part Number: PWH-707-Z9-72-MF-WJ) jumper for corner installations. Please indicate on your order the type and quantity required.

Structure

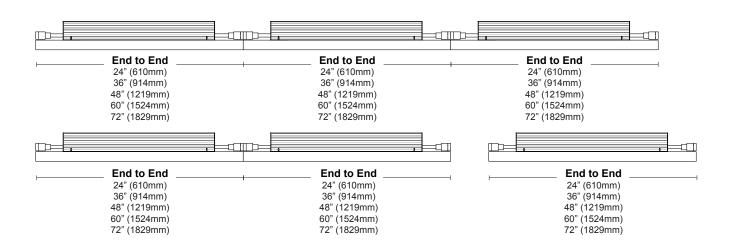
Rail Lengths	24" (610mm), 36" (914mm), 48" (1219mm), 60" (1524mm), 72" (1829mm).
Rail Dimensions	1.6" (41mm) x 3.8" (97mm).
Construction	Extruded and machined 6063 aluminum.
Mounting	Integral power housing compatible with Armstrong AXIOM Indirect Light Coves, and Field Coves, engineered and site-built coves.
System Run Length	24" (610mm) minimum. Rail lengths may be installed up to 618' (188m) on a single power feed.
Operating Temperature	32°F to 104°F (0°C to 40°C).
Humidity	0-95%, non-condensing.
Weight	1.1 lbs per ft (0.50kg per 305mm). Weight will vary slightly due to driver selection.

Materials

LED Board Construction	Aluminum core PCB, black LCP connectors, RoHS compliant.			
Lens	High-impact extruded acrylic glass (PMMA).			
Cable	Ø8mm, 6 wire, UL21388, Mylar Black with UV resistant PVC jacket.			



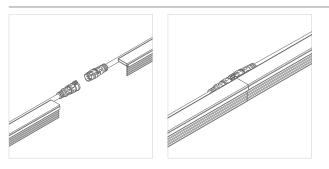
Layout



System Length per Power Feed

Input	Output					
Voltage	LO	SO	НО			
120	235' (72m)	145' (44m)	71' (22m)			
277	533' (162m)	333' (101m)	166' (51m)			

Quick Connect Cables



Power and Controls

Power Type	Class 2 (<60v output) constant current driver.
Controls	Dimming (0.1%, 1%), 0-10v, DALI, DMX, Lutron Hi-lume 1% are available. See <i>Driver Guide</i> for details.
Input Voltage	120v - 277v, 50/60hz.
Power Location	Integral power only. Power cable is 27" (686mm) with 7.875" (200mm) male-male jumper.

Performance | Zipper LED

Zipper Board has 72 diodes per foot (305mm). Testing based on a 4' rail section. Lumen measurement complies with IES-LM-79-08 testing procedures.

Clear with EdgeSoft (C1), fixture only









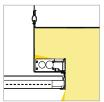
L80 >60,000 hours

		80 CRI (8	0min 84 av	~ \		OO ODL		
			ommin, or av	g. <i>)</i>		90 CRI (9	0min., 96 av	g.)
Low Output (LO)	2700K	3000K	3500K	4000K	2700K	3000K	3500K	4000K
Efficacy - Lumens per Watt	101	104	106	108	87	90	91	95
Lumens per foot (305mm)	407	420	429	437	351	362	370	377
Watts per foot (305mm)	4.1	4.1	4.1	4.1	4.1	4.1	4.1	4.1
Standard Output (SO)								
Efficacy - Lumens per Watt	123	127	129	132	106	109	112	116
Lumens per foot (305mm)	815	840	858	875	702	724	739	754
Watts per foot (305mm)	6.7	6.7	6.7	6.7	6.7	6.7	6.7	6.7
High Output (HO)								
Efficacy - Lumens per Watt	116	119	122	124	100	103	105	109
Lumens per foot (305mm)	1551	1600	1633	1666	1337	1380	1408	1436
Watts per foot (305mm)	13.5	13.5	13.5	13.5	13.5	13.5	13.5	13.5

Clear with EdgeSoft (C1), in cove1









L80 >60,000 hours

200 - 00,000 110013		80 CRI (8	0min., 84 av	g.)		90 CRI (9	0min., 96 av	g.)
Low Output (LO)	2700K	3000K	3500K	4000K	2700K	3000K	3500K	4000K
Efficacy - Lumens per Watt	53	55	56	57	46	47	48	49
Lumens per foot (305mm)	213	220	224	229	184	189	193	197
Watts per foot (305mm)	4.1	4.1	4.1	4.1	4.1	4.1	4.1	4.1
Standard Output (SO)								
Efficacy - Lumens per Watt	64	66	68	69	56	57	59	60
Lumens per foot (305mm)	426	439	448	457	367	379	386	394
Watts per foot (305mm)	6.7	6.7	6.7	6.7	6.7	6.7	6.7	6.7
High Output (HO)								
Efficacy - Lumens per Watt	61	62	64	65	52	54	55	56
Lumens per foot (305mm)	809	835	852	869	698	720	734	749
Watts per foot (305mm)	13.5	13.5	13.5	13.5	13.5	13.5	13.5	13.5

NOTES & LIMITATIONS

^{&#}x27;Based on testing 4' rail section placed inside 4' cove section of an Armstrong AXIOM Indirect Light Cove, classic profile. Lumen measurement complies with IES-LM-79-08 testing procedures.
© 2018 Vode Lighting LLC. All rights reserved.

The Vode logo and Vode, ZipWave and Zipper Board names are either registered trademarks or trademarks of Vode Lighting LLC in the United States and/or other countries. All other brand or product names are trademarks or registered trademarks of their respective owners. Due to ongoing innovation, specifications may change without notice.

Vode Lighting LLC | 21684 Eighth Street East, Suite 700, Sonoma, CA 95476 | 707.996.9898