
METALWORKS[™] Torsion Spring Interior and Exterior smooth texture







MetalWorks Torsion Spring panels in Sequels - Montauk Driftwood

armstrongceilings.com/ metalworkscreate

MetalWorks™ Torsion Spring panels provide a monolithic visual with a unique hide-the-grid installation with 100% swing-down accessibility.

KEY SELECTION ATTRIBUTES



- Four new Sequels[™] pre-coat, woodlook finishes are part of the FAST134 program, including downlight panels
- Seventeen standard Effects[™] wood-look finishes offer on-trend design options in bold, subtle, and classic woodgrain looks
- Natural Reflections laminate finishes provide superior wood-look visual with printed vinyl bonded to aluminum, now Class A and Canadian fire tested; visuals other than the ones shown are also available
 - Precise factory-cut downlight panels are fit-and-finish certified to integrate with USAI® Lighting BeveLED® 2.2 and BeveLED® Mini trimless downlights
 - Sustainable Beyond Standard: Select standard and custom panels are part of the Sustain" portfolio, and meet the most stringent industry sustainability compliance standards today

- CleanAssure[™] family of products
- includes disinfectable panels, suspension systems, and trim
- Select products included in the FAST134 program – ready to ship in 4 weeks or less
- Transform your images onto custom perforated MetalWorks[™] Create! [™] ceiling panels for a unique aesthetic plus acoustical performance
- Interior panels feature swingdown accessibility
- Exterior options available in 24 \times 24 \times 1-1/2" and 24 \times 48 \times 1-1/2" standard panel sizes
- NRC values up to 0.90 with fiberglass infill panels (select perforation patterns)
- Washable and impact-, scratch-, and soil-resistant





DOWNLIGHTING: MetalWorks Torsion Spring center-cut panel with coordinating USAI® Lighting trimless downlight fixture. Integration details at armstrongceilings.com/downlighting



METALWORKS™ Torsion Spring Interior and Exterior smooth texture

SUSTAIN High Performance Sustainable Ceiling Systems


For LEED contribution contact TechLine

LOCATION DEPENDENT

Declare.

$\textbf{STANDARD COLORS \& FINISHES} \quad \textbf{Due to printing limitations, shade may vary from actual product.}$

Painted



These colors are part of the Sustain™ portfolio





(LMA)





new Sequels™





(SQCC)



Natural Reflections (Interior Only)
















These colors are part of the Sustain™ portfolio

Effects™ Classic Dye-Sublimation

Cool Maple (LCM)







Effects™ Bold

Dye-Sublimation









Effects™ Subtle

Dye-Sublimation



Effects Cocoa Bean Effects Coriander

Effects Walnut (FXWN)



Effects Walnut

Effects Poppy Seed (FXPS)




Effects Almond

Effects Flax (FXFL)

Sequels finishes for exterior: Available in M1 only on item 7225, and unavailable on item 7226. Effects finishes are standard in 24" x 48" panels in M1 and M16.

Natural Reflections available for exterior applications as a custom option. Contact AS Quote for custom size and perforation options.

STANDARD PERFORATION OPTIONS (1:2 scale shown)



CUSTOM COLORS & FINISHES Due to printing limitations, shade may vary from actual product.



Custom Colors Available



Finishes Available

For custom options contact ASQuote, ASQuote@armstrongceilings.com

PERFORATION OPTIONS











METALWORKS™ Torsion Spring Interior and Exterior smooth texture

SUSTAIN High Performance Sustainable Ceiling Systems Declare.



For LEED contribution contact TechLine

NRC with

0.80

1" fiberglass

LOCATION DEPENDENT

Dots represent high

PERFORMANCE level of performance.

VISUAL SELECTION Contact ASOrder@armstrongceilings.com for custom options.

			Fire Performance	Light Reflect*	Springs per Panel	CleanAssure™ Disinfectable Panels		
	Item No.◆	Dimensions (Inches) W x L x H Custom Sizes Available				Fog	Spray	Wipe
METALWORKS [™] Torsion Spring Interior Panels	7209	24 × 24 × 1-1/2"	Class A	0.75	4	0	۰	0
Square 15/16"	7210	24 × 48 × 1-1/2"	Class A	0.75	4	٠	۰	۰
	7211	24 × 72 × 1-1/2"	Class A	0.75	6	٠	٠	•
	7212	24 × 96 × 1-1/2"	Class A	0.75	6	٠	٠	•
	7213	30 × 30 × 1-1/2"	Class A	0.75	4	٠	٠	•
	Other Size Panels	W: 6" - 24" L: Up to 96" in 6" increments	Class A	0.75	Varies	•	۰	•
		W: 30" – 48" L: Up to 48" in 6" increments (Aluminum will be 0.060" thick)	Class A	0.75	Varies	0	۰	•
Exterior Panels Square 15/16"	7225	24 × 24 × 1-1/2"	Class A	0.75	4	٠	٠	•
	7226	24 × 48 × 1-1/2"	Class A	0.75	4	•	۰	•

Perforation		fleece	infill ##
M1 [†]	Unperforated	N/A	N/A
M14 [†] • •	Rg 3205	0.55	0.85
M15	Rd 1612	0.70	0.90

0.70

NRC with acoustical

ACOUSTICAL INFORMATION

0.75 0.90 0.65 0.85 3210 & M19# 0.75 0.90 Available for exterior applications



†† Maximum NRC achieved with acoustical infill (Item 8200T10 or 5823).

For infill panel information, visit armstrongceilings.com/mwaccessories



FAST134 program items ready to ship from manufacturer in 4 weeks or less. Up-to-date lead times and product options (sizes and colors) at armstrongceilings.com/fast134

PHYSICAL DATA

Material

All panels, except 7226: Aluminum – 0.040" 7226: Aluminum – 0.063"

Surface Finish

Painted: Factory-applied polyester paint Effects: Powder-coated, dye-sublimation, post-production Sequels: Pre-coated coil

Natural Reflections: PVC-free laminates

Custom Sequels finishes are available for orders 10,000 SF or larger.

Fire Performance

Painted, Effects, Natural Reflections and Sequels finishes: Class A: ASTM E84. Flame Spread Index 25 or less. Smoke Developed Index 50 or less.

Natural Reflections Finishes: CAN/ULC S102: Flame Spread Rating 30. Smoke Developed Classification 30.

Painted aluminum finishes: CAN/ULC S102: Flame Spread Rating 25 or less. Smoke Developed Classification 50 or less.

ASTM E1264 Classification

Painted, Effects, Natural Reflections and Sequels finishes: Unperforated: ASTM E1264 Type XX Pattern G Fire Class A Perforated - ASTM E1264 Type XX Pattern C Fire Class A

Acoustical Options
Perforated panels are supplied with a black fiberglass fleece to absorb sound.

Recycled Content Up to 16%.

Anodized, Lacquer Mill and pre-coat finishes may vary in shade between production runs as well as over time. Sizes can be mixed and matched on non-perforated panels only.

30" x 30" panels have a directional finish that is perpendicular to the main beams; all other panel sizes have a directional finish that is parallel to the main beams.

MetalWorks steel and aluminum panels are made at different manufacturing facilities that use different paint systems. Because of this, similar colors, i.e., White and Whitelume, are not exact color matches. Please consider this when designing adjacent spaces with multiple MetalWorks products.

On pre-coated finishes, clarity of image is best on flat surfaces. Pattern repeat may occur. Product is dyelotted. Due to potential color variation, be certain to order sufficient initial quantities and attic stock.

Wind Uplift Performance

24" x 24" and 24" x 48" panels noted for exterior flat applications tested for wind uplift Classes 30, 60, and 90. Specific installation instructions to meet these classes are available.

Design Support

For custom design assistance contact ProjectWorks® Design Services or visit armstrongceilings.com/projectworks

Seismic Restraint

MetalWorks Torsion Spring panels have been engineered, tested, and approved for application in all seismic areas when installed per Armstrong Ceilings installation instructions.

Cleaning and Disinfecting

Cleaning and CDC approved disinfecting options available on armstrongceilings.com/cleaning

FAST134 Program Considerations

Size of Job Matters: Big jobs, over 2500 SF or 50 pieces for shapes/vertical elements will have longer lead times.

Location Matters: Transit time not included. We are ready to ship in one week on FAST1 items. However, transit to the states west of Wyoming may add time.

Distributor Truck Schedule Matters: We rely on distribution to help move products around the country. When speed matters, work with your local distributor to ensure FAST134 service.

Stock vs Made-to-Order Matters: FAST3 & FAST4 items are made-to-order and will ship direct to distributor. FAST1 (stocked items) will go through distribution and depend on distributor

Warranty

One (1) year limited warranty.

Details at armstrongceilings.com/warranty

Weight 0.69 lbs/SF

0.86 lbs/SF (Item 7226)



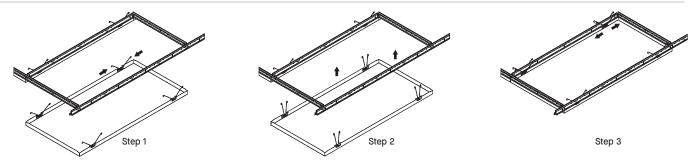
 [♦] When specifying or ordering, include the appropriate perforation and color suffix with the item number (e.g., 7209 M 1 4 L M A).
 ★ Light reflectance is for unperforated Whitelume.

Installation Details

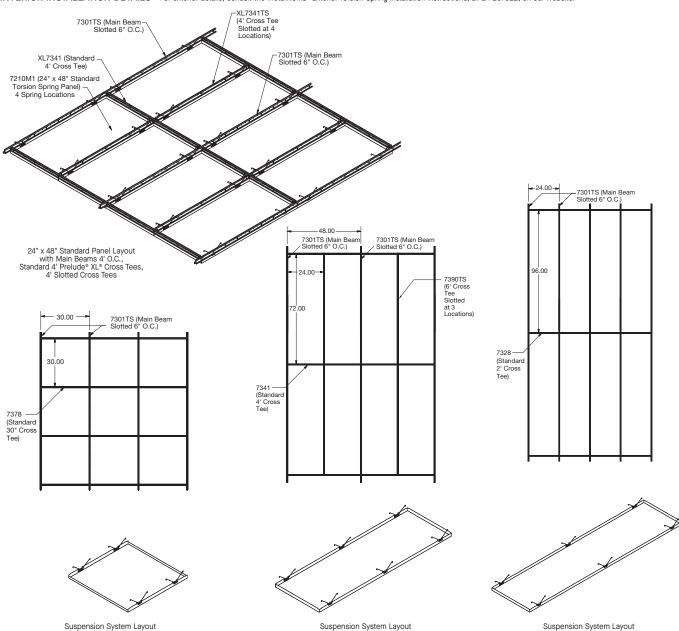
Declare.

LOCATION DEPENDENT

HOW TO INSTALL PANELS



INTERIOR INSTALLATION DETAILS For exterior details, consult the MetalWorks" Exterior Torsion Spring installation instructions, BPLA-297922, on our website.



for 24" x 72" Panels

for 30" x 30" Panels

for 24" x 96" Panels

METALWORKS™ Torsion Spring Interior and Exterior

Perimeter Details



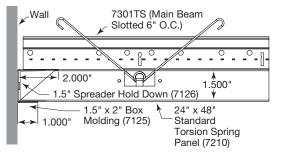
management
management
management
management
management
materials

and the state of t

LOCATION DEPENDEN

INTERIOR WALL PERIMETER DETAILS - For exterior details, consult the MetalWorks* Torsion Spring Exterior installation instructions, BPLA-297922, on our website.

Installation Detail - Wall Perimeter

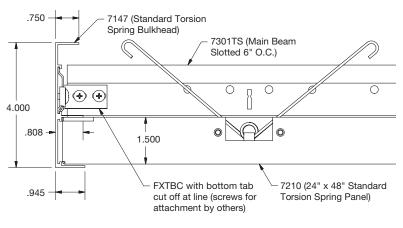


DISCONTINUOUS SYSTEM PERIMETER DETAILS

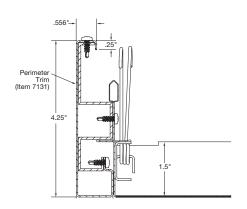
Installation Detail - Extruded Perimeter Trim #7147

Recommended for use with both Sequels™ and Natural Reflections finishes. Available in Effects™ as custom finish.

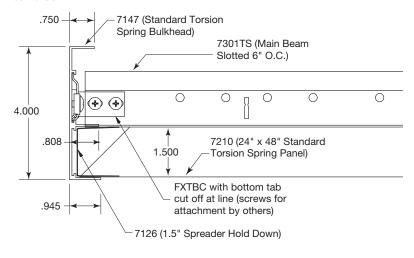
Full Panels



Installation Detail – Formed Perimeter Trim #7131
Recommended for use with LMA, BAA, and SAA finishes.



Cut Panels





METALWORKS™ Torsion Spring Interior and Exterior

Installation Details





For LEED contribution contact TechLine

ACCESSORIES

	Item No.◆	Description	Dimensions (Inches) Nominal W x L x H	Color	Pieces/ Carton
Wall-to-Wall Installs	7125	Box Molding	2 × 96 × 1-1/2"	WHA, SIA, MYA, SAA, LMA, BAA, BL	10
				Black is recommended for Sequels™ and Natural Reflections panel finishes	S
				Available in Effects [™] panel as custom finish	
	7147	Torsion Spring Perimeter Trim (Extruded)	1 × 120 × 4"	WH, SG, MY, BL*	6
		Black is recommended for Seque and Natural Reflections panel fini		Black is recommended for Sequels and Natural Reflections panel finisher	S
				Available in Effects™ panel as custom finish	
	7131	Torsion Spring Perimeter Trim (Formed)	1 × 96 × 4-1/4"	LMA, BAA, SAA	6
Acoustical Infill Panels	5823	BioAcoustic [™] Infill Panel	24 × 24 × 5/8"	Black	12
	8200T10	1" Fiberglass Infill Bag	24 × 24 × 1"	Black (Gloss)	12
Other Accessories	7129	Torsion Spring Hook Access Tool	N/A	N/A	1
	7130	Torsion Spring Suction Access Tool	N/A	N/A	1
	7126	Spreader Hold Down	1 × 10-5/8 × 1-1/2"	N/A	50

 [◆] When specifying or ordering, include the appropriate color code with the item number (e.g. 7131 <u>L</u> <u>M</u> <u>A</u>)
 ★ Coordinates with WHA, SIA, MYA Torsion Spring panel finishes



METALWORKS™ Torsion Spring Interior and Exterior

Declare.



Perimeter Details SUSPENSION SYSTEMS

	Item No.	Description	Dimensions (Inches)
15/16" Prelude® XL® Suspension System Some items slotted for Torsion Spring.	7301TS	Prelude XL 12' HD Main Beam – slotted for Torsion Spring	144 × 15/16 × 1-11/16"
	XL7341TS	Prelude XL 4' Cross Tee – slotted for Torsion Spring	48 × 15/16 × 1-11/16"
	XL739OTS	Prelude XL 6' Cross Tee – slotted for Torsion Spring	72 × 15/16 × 1-11/16"
	XL7378	Prelude XL 30" Cross Tee	30 × 15/16 × 1-3/8"
	XL8320	Prelude XL 2' Cross Tee	24 × 15/16 × 1-11/16"
	XL7341	Prelude XL 4' Cross Tee	48 × 15/16 × 1-11/16"
Exterior Suspension System 15/16" Prelude XL Some items slotted for Torsion Spring.	7301G90ATS	Prelude XL 12' HD Exterior Main Beam – slotted for Torsion Spring	144 × 15/16 × 1-11/16"
	XL7341G9OATS	Prelude XL 4' Exterior Cross Tee – slotted for Torsion Spring	48 × 15/16 × 1-11/16"
	XL7321G90A	Prelude XL 2' Exterior Cross Tee	24 × 15/16 × 1-11/16"



METALWORKS™ Torsion Spring

Center-cut Panels for Recessed Downlighting smooth texture

MetalWorks Torsion Spring center-cut downlight panels in Sequels - New Haven Walnut

Pre-cut durable, metal ceiling panels are designed to seamlessly integrate with trimless downlights. Perfectly centered fixtures, perfectly cut tiles—every time.

KEY SELECTION ATTRIBUTES

- · Perfectly centered USAI® Lighting fixtures for flush-fit visual
- · Coordinating fixture colors available for all standard downlight finishes
- · Time and labor savings solution downlight fixtures are fully adjustable within the system so there is no cutting, no mess, and no need to remove panels
- · Entire system helps contribute to healthier spaces, part of CleanAssure™ portfolio
- · Clean, minimal trimless appearance in durable, factory-cut metal panels
- · Pre-cut Torsion Spring panels available in FAST134 program
- · Pre-engineered and tested for fitand-finish in all seismic areas
- · For offset factory-cut panels, contact ASQuote@armstrongceilings.com Custom grid layouts are possible depending on lighting layout.






DOWNLIGHTING: MetalWorks Torsion Spring center cut panel with coordinating USAI Lighting trimless downlight fixture. Integration details at armstrongceilings.com/downlighting

COLORS Due to printing limitations, shades may vary from actual product.

(MYA)





These colors are part of the Sustain™ portfolio



Pre-coated Coil, Fast Lead Time



La Jolla (SQLO) (SQNW)



Cape May Cherry

(SQCC)




Montauk Driftwood (SQMD)





PERFORATION OPTIONS



These colors are part of the Sustain™ portfolio





TechLine 877 276-7876 armstrongceilings.com/metalworkstorsionspring

LIGHTING SOLUTIONS

METALWORKS™ Torsion Spring

Center Cut Panels for Recessed Downlighting smooth texture

VISUAL SELECTION

	MetalWorks					
	Torsion Spring Panel Item No.◆	Panel Description	USAI® Fixture Dimension (Nominal)	Coordinating USAI Fixture Family	Coordinating USAI Fixture Part No.	USAI Grid Mounting Bars Item No.
METALWORKS™ Torsion Spring	7209 C03	24 × 24 × 1-1/2"	3.5" Square Downlight	BeveLED® Mini for MetalWorks	B3SXP-UA	UA2
	7209 C04	24 × 24 × 1-1/2"	5" Square Downlight	BeveLED® 2.2 for MetalWorks	B4SXP-UA	UA2
	7210 C03	24 × 48 × 1-1/2"	3.5" Square Downlight	BeveLED Mini for MetalWorks	B3SXP-UA	UA2 or UA4
	7210 C04	24 × 48 × 1-1/2"	5" Square Downlight	BeveLED 2.2 for MetalWorks	B4SXP-UA	UA2 or UA4
	7211 C03	24 × 72 × 1-1/2"	3.5" Square Downlight	BeveLED Mini for MetalWorks	B3SXP-UA	UA2
	7211 C04	24 × 72 × 1-1/2"	5" Square Downlight	BeveLED 2.2 for MetalWorks	B4SXP-UA	UA2
	7212 C03	24 × 96 × 1-1/2"	3.5" Square Downlight	BeveLED Mini for MetalWorks	B3SXP-UA	UA2
	7212 CO4	24 × 96 × 1-1/2"	5" Square Downlight	BeveLED 2.2 for MetalWorks	B4SXP-UA	UA2
	7213 C03*	30 × 30 × 1-1/2"	3.5" Square Downlight	BeveLED Mini for MetalWorks	B3SXP-UA	UA2
	7213 CO4*	30 × 30 × 1-1/2"	5" Square Downlight	BeveLED 2.2 for MetalWorks	B4SXP-UA	UA2



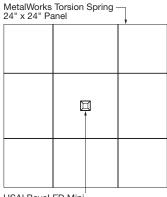
FAST134 program items ready to ship from manufacturer in 4 weeks or less. Up-to-date lead times and product options (sizes and colors) at armstrongceilings.com/fast134

NOTE: Refer to lighting partner cut sheets for light location considerations.

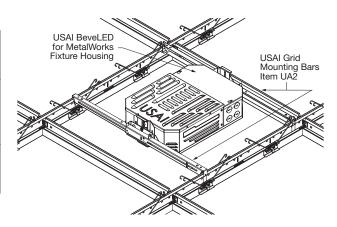
For Torsion Spring downlight item numbers, add the perforation following the base item number, and then add the 3- or 4-digit finish code. (ie: 7209 M 1 5 C 0 3 S L A)

* Sequels" finishes are a custom option on this size.

INSTALLATION DETAILS







LIGHTING FIXTURES

Compatible with USAI Lighting BeveLED 2.2 and BeveLED Mini MetalWorks fixture families.



For detailed lighting information, contact your local USAI representative or visit usailighting.com/metalworks for more information

