




### design freedom





Armstrong® Ceiling Solutions, Axis, and XAL Lighting are making it easier than ever to create inspiring ceiling designs with higher ceiling heights, zero plenum interference, and on-center continuous or non-continuous layouts that provide clean, modern aesthetics.




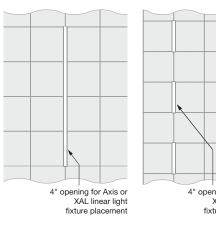
Our integrated acoustical and drywall design allows the new high performance luminaires to install from below to eliminate ceiling rework when specified with factory finished Armstrong® ceiling systems, Armstrong® drywall grid, and ACOUSTIBuilt™ seamless acoustical ceilings.

### **ACOUSTICAL ON-CENTER** LINEAR LIGHTING


### The XAL and Axis luminaires integrate with Armstrong® suspension systems to provide:

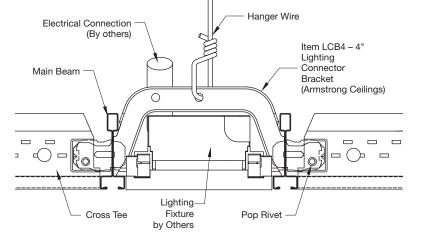
- Continuous or Non-continuous On-Center Linear Lighting Layouts - inspiring symmetry to match your building design
- Zero Interference eliminates interference with mechanicals in the plenum
- Zero Construction Coordination install from below to speed construction and keep consistent finish
- Zero Independent Suspension no independent suspension is required; approved for Seismic D, E, F installations
- Verified Lighting Parametrics and Visuals high performance, energy efficient LED lighting for any space





CONTINUOUS





NON-CONTINUOUS


# PERFECT INTEGRATION

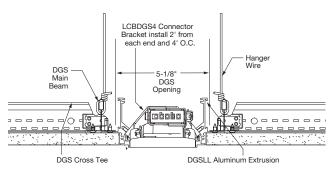
# PERFECT SYMMETRY

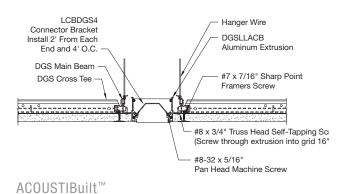
### DRYWALL AND ACOUSTIBuilt™ LINEAR LIGHTING

XAL and Axis luminaires integrate with Armstrong Drywall Grid and ACOUSTIBuilt™ seamless acoustical drywall systems to provide:

- Seamless integration between linear lighting and drywall or AcoustiBuilt™ seamless acoustical systems – for consistent fit and finish
- Leverage LED in long runs to create a monolithic look – varying length and on-center spacing true to design intent
- Faster and easier to build and install compared to traditional framed linear lighting
- Light fixture installs from below ceiling to optimize ceiling heights





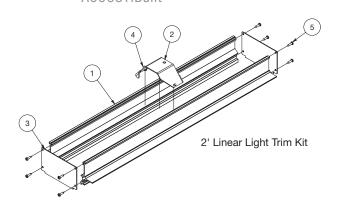


DRYWALL

#### TRIM KIT COMPONENTS INCLUDED

- 1. Aluminum Extrusions (2)
- 2. Connector Bracket (varies)
- 3. End Plates (2)
- 4. #8-32 x 5/16" Pan Head Machine Screws
- 5. #6-20 x 5/8" Pan Head Sharp Point Screws

<sup>\*</sup>Refer to the Drywall/Stucco/Plaster – Flat Ceilings Data Page (BPCS-3081) to view additional components needed.



Using a combination of FastSize™ factory finished ceiling panels and suspension systems, linear lighting layouts like this are easy to specify and install.




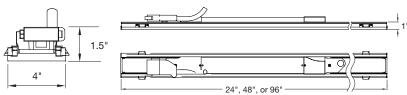
## ON-CENTER LIGHTING MADE EASY

### LENO Zero Plenum Luminaire

The ultra-thin XAL LENO or Axis Click Zero Plenum luminaire installs from below and features:

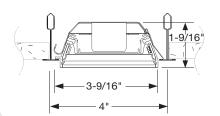
- High output, energy efficient LED lighting for any space
- High performance opal cover for uniform illumination and enhanced glare control
- Extruded aluminum fixture design
- White powder coated finish
- Integrated plug and play electrical connections
- Choice of light outputs to achieve any desired light level







For detailed lighting information, contact your local XAL lighting representative or visit XALUSA.com





For detailed lighting information, contact your local Axis lighting representative or visit axislighting.com

# TAKE THE NEXT STEP

#### 1 877 276 7876

Customer Service Representatives 7:45 a.m. to 5:00 p.m. EST Monday through Friday

**Tech**Line – Technical information, detail drawings, CAD design assistance, installation information, other technical services – 8:00 a.m. to 5:30 p.m. EST, Monday through Friday. FAX 1 800 572 8324 or email: techline@armstrongceilings.com

#### You Inspire<sup>™</sup> Solutions Center

email: solutionscenter@armstrongceilings.com armstrongceilings.com/youinspire

you inspire™

solutions center

helping to bring your one-of-a-kind ideas to life

### armstrongceilings.com/commercial

Latest product news

Standard and custom product information

Online catalog

CAD, Revit®, SketchUp® files

A Ceiling for Every Space® Visual Selection Tool

Product literature and samples – express service or regular delivery

Contacts – reps, where to buy, who will install

SketchUp® is a trademark of Trimble Navigation Limited; Revit® is a registered trademark of Autodesk, Inc. All other trademarks used herein are the property of AWI Licensing LLC and/or its affiliates © 2020 AWI Licensing LLC • Printed in the United States of America

armstrongceilings.com/linearlighting

